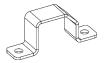




RR73003530









6x 62883

6x R6283

3x 73212

2x RR73000030











12x M8

Sika Cleaner P

Art no: 39236

24x M8x16

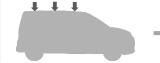
12x M8

12.5m R66652

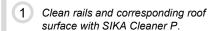
2x 37000















Prime rail and corresponding roof surface. Wait 10 minutes for the primer to dry.



Primer Dry time (can be applied between 5° to 40° Above 15° 10 min Below 15° 30 min





3 Apply the sear on the rails like in the images below. Make a cut out for the vehicle beams.









4 Apply glue (Sikaflex 668) to the first rail and fit it to the section previously primed. Repeat for the second rail.







5 Mount the end caps on the front part of the

roof rails.



Art no: 39260



Art no: 39240-04









Primer 507 Art no: 39230-04



